UC MERCED Student Housing Phase 4-The Summits-Half Dome (0253) Signage

Project No: 906270

SIGNAGE BID PACKAGE

Date: March 11, 2013 Print Size: 17"x11"

Sheet Index:

- 1.0 Interior Room Identification Signs:
- 1.1 Sign Type 1, Sign Type 2, Sign Type 3, and Sign Type 5
- 1.2 Sign Type 4 and Sign Type 6
- 1.3 Sign Type 7 and Sign Type 8
- 1.4 Sign Type 9A, Sign Type 10, Sign Type 12, and Sign Type 15
- 1.5 Sign Type 13B, Sign Type 15A, and Sign Type 16
- 1.6 Sign Type 18, Sign Type 19, Sign Type 21 and Sign Type 22C
- 1.7 Sign Type 22B, Typical Wall Mounted Signage Location and Typical Restroom Door Mounted Signage
- 2.0 Triple-Sided Illuminated Exterior Building Monument Sign (AA4-Housing Building ID):

Color & Materials Palette

- 2.0A Typography & Symbols
- 2.1 AA4-The Summits...Half Dome Elevation, Side Views and, Back Side
- 2.2 AA4-The Summits...Half Dome Top View and Details
- 3.0 Interior Wall-Mounted LEED Display Sign
- 4.0 Exterior Wall-Mounted Building Identification Signs
- 5.0 Vinyl Letters Building Identification Signs
- 6.0 Floor Plands Level 1 & 2
- 6.1 Floor Plans Level 3 & 4
- 6.2 Floor Plans Level 5 & Roof Level

Interior Room Identification Signs

- a. All interior signs shall be manufactured using a $\frac{1}{4}$ " Photopolymer Process. All exterior signs shall be manufactured using a $\frac{1}{4}$ " exterior Photopolymer Process.
- b. Tactile characters shall be raised the required 1/32" inches from sign face. Glue -on letters or etched backgrounds are not acceptable.
- c. All text shall be accompanied by Grade 2 Braille. Braille shall be separated ½" from the corresponding raised characters or symbols. Grade 2 Braille translation to be provided by signage manufacturer.
- d. All letters, numbers and/or symbols shall contrast with their background, either light characters on a dark background or dark characters on a light background. Characters and background shall have a non-glare finish.
- e. In the cases when Braille is not specified in the written specification, use 1/4" acrylic using subsurface vinyl graphics and paint.
- f. Background Color: Dark Rhein Silver. All sides of the background must consist of the same color as selected.
- g. Graphic Color: Benjamin/Moore-Branchport Brown.
- h. Letterform shall be: Universe 57 Condense.
- i. Signage Installation and Locations: Signs shall be installed with four #8 Torx tamperproof hardware Torx Driver bit. Mounting shall be weather proof in exterior applications. All signs shall be mounted 60" from the floor to the center of the sign on the latch side. The distance between the doorframe and sign shall be 2". Installer assumes respon-sibility for suitable installation of the signs. Signs shall be level within one quarter of degree. Locations to be verified by University's Representative before installation.
- j. Signage mounted on glass shall have backers matching "Dark Rhein Silver" background color.



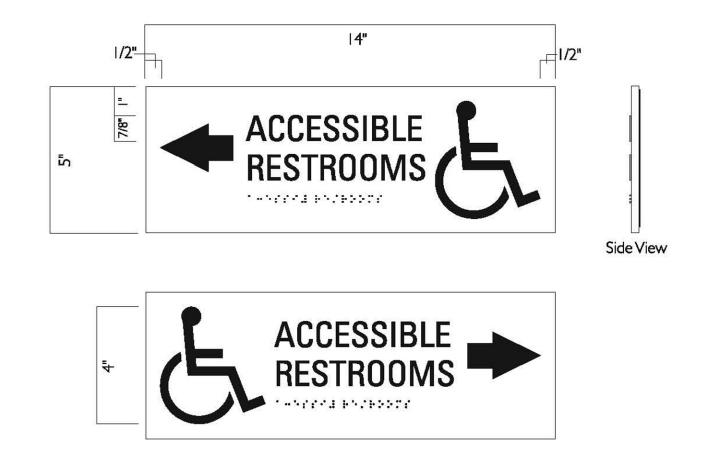
SIGN TYPE I



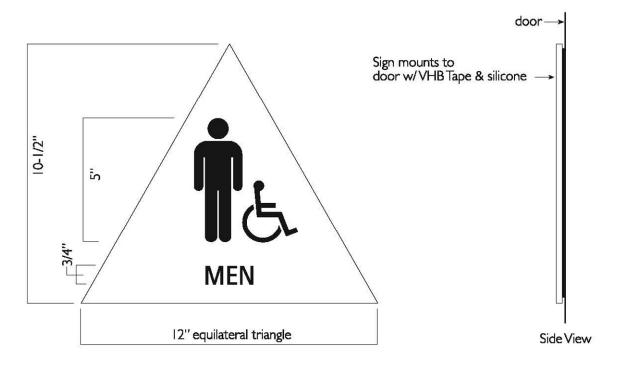
SIGN TYPE 2



SIGN TYPE 3




SIGN TYPE 5



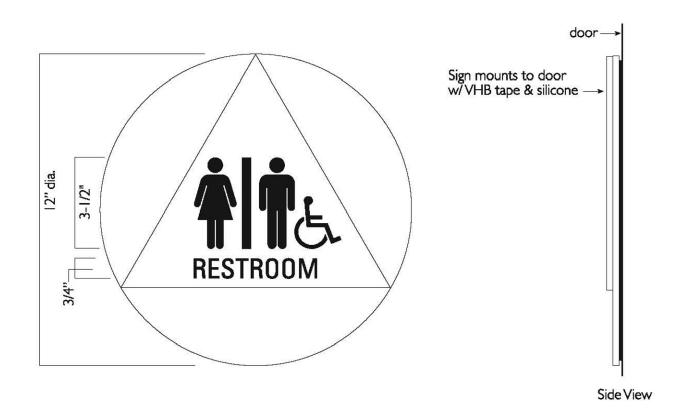
SIGN TYPE 4-MEN







SIGN TYPE 4-WOMEN

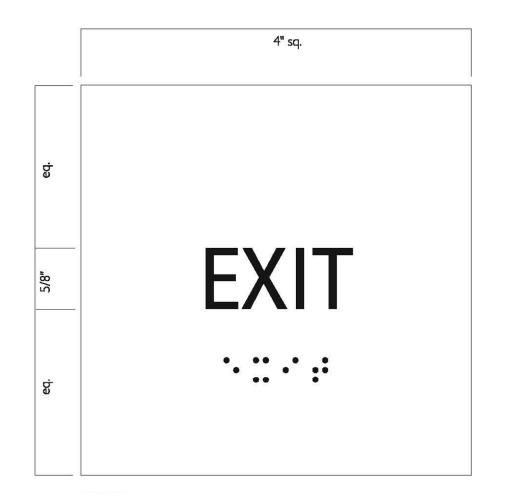


SIGN TYPE 4-UNISEX

1.2

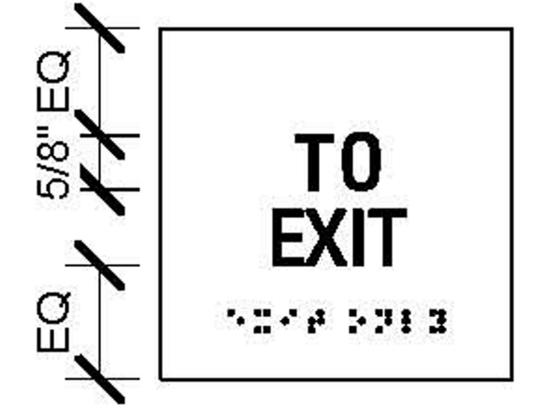
SIGN TYPE 6





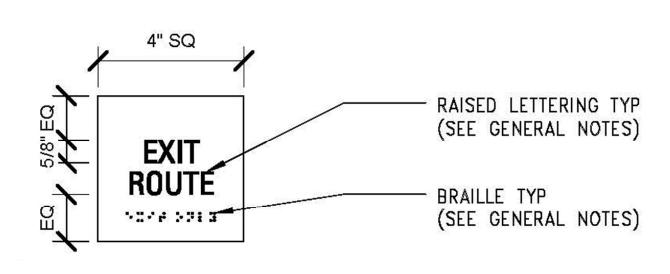


SIGN TYPE 8

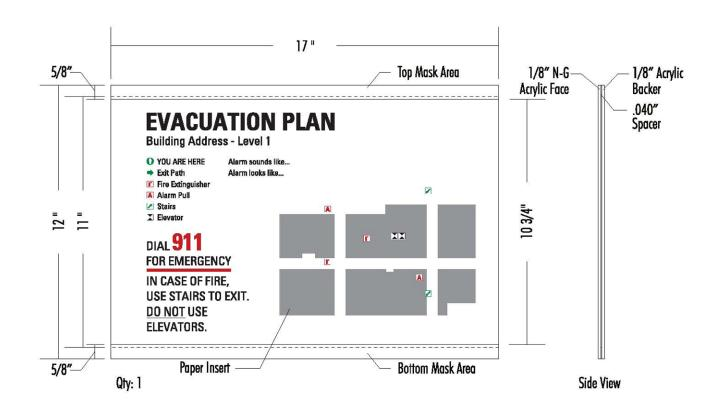


SIGN TYPE 8


Side View



SIGN TYPE 8




SIGN TYPE 9A



6" sq. 1-1/8" 3/4" 2/8" **IN CASE** OF FIRE, **USE STAIRWAY** 1/2"

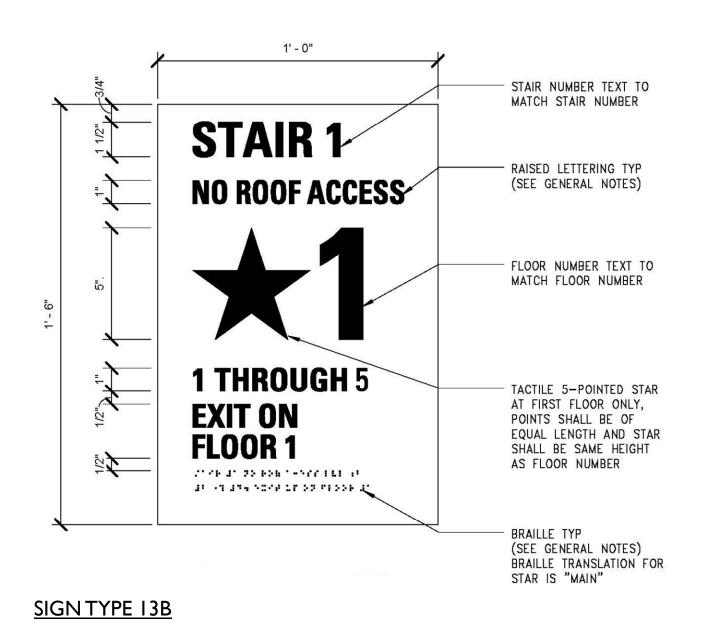
Side View


SIGN TYPE 10



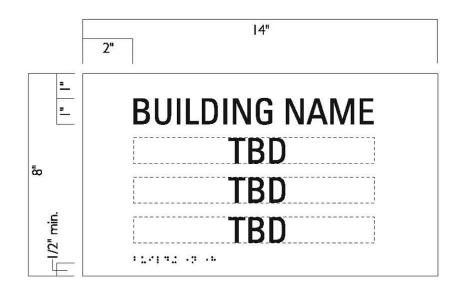
SIGN TYPE 12

Side View



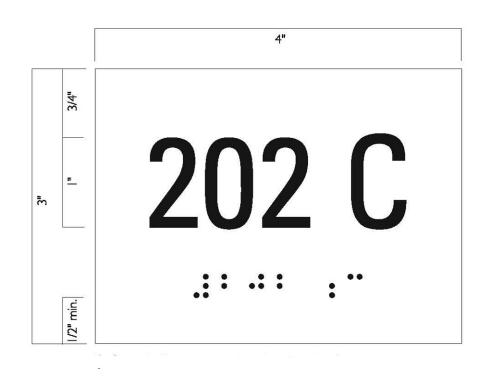


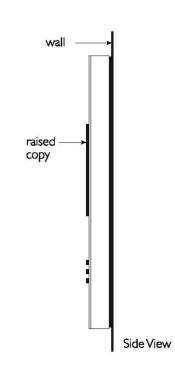
SIGN TYPE 15A



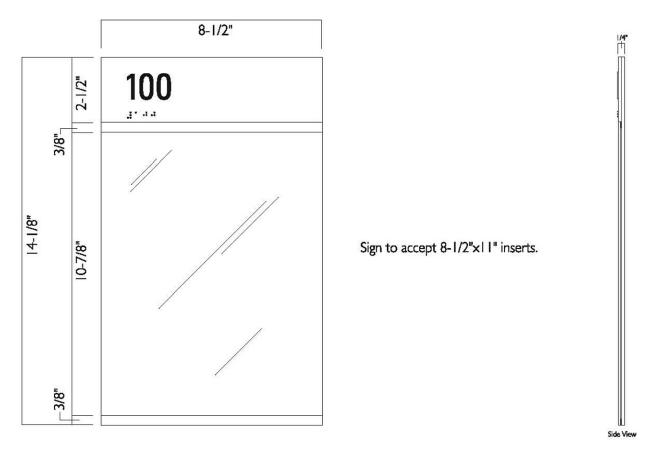
SIGN TYPE 16



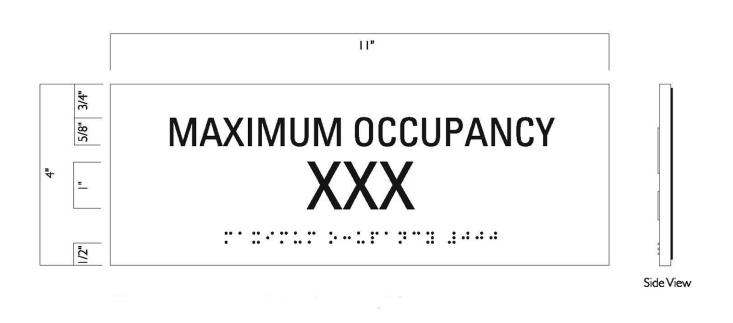




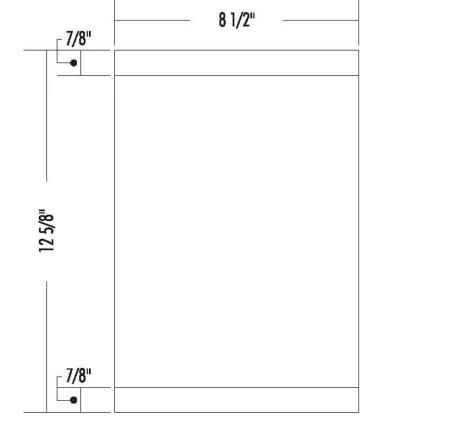
SIGN TYPE 18

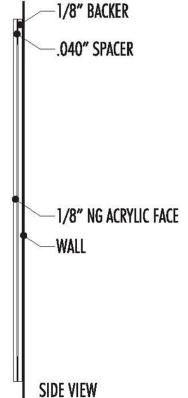


SIGN TYPE 21



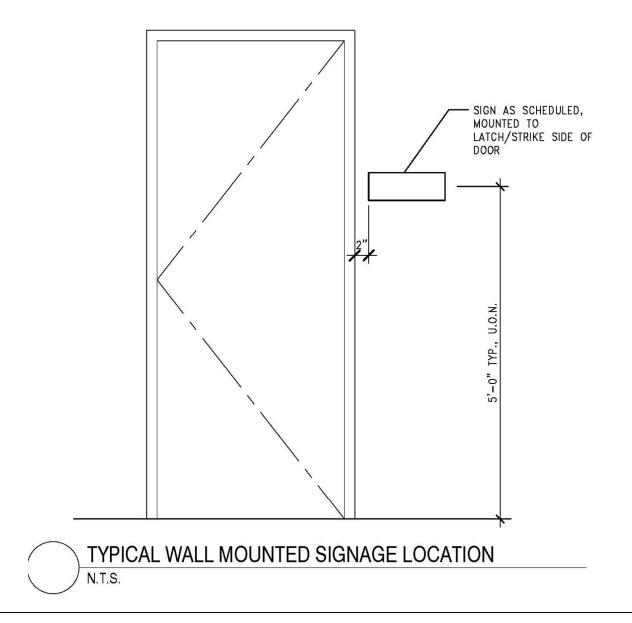
SIGN TYPE 19

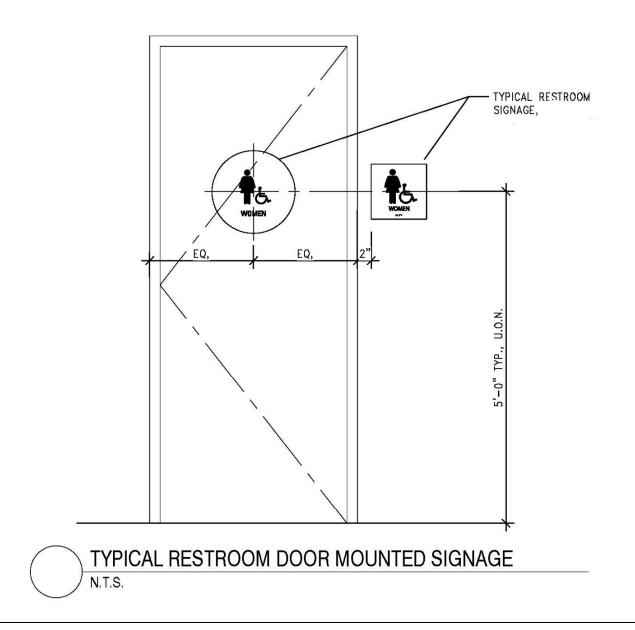


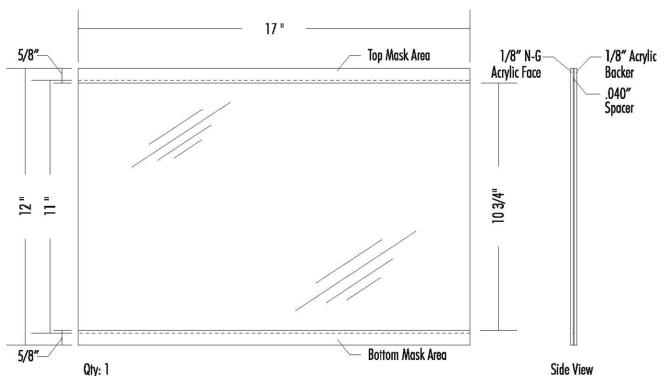


SIGN TYPE 22C

1.6







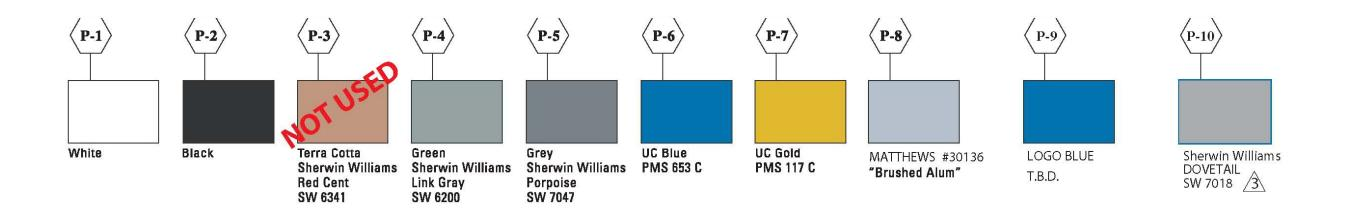
SIGN TYPE 22B

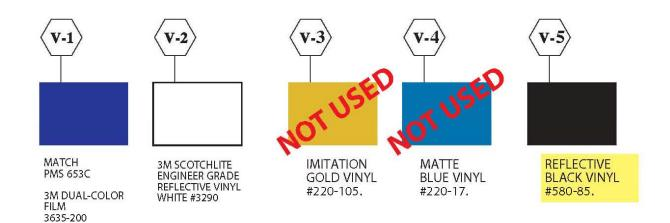
1.7

Triple-Sided Illuminated Exterior Building Moment Sign (AA4-Housing ID):

Color & Materials Palette

* NOTE: ALL PAINT FINISHES ARE SATIN









Minion Bold

ABCDEFGHIJKLMNOPQRSTUVWXYZ abcdefghijklmnopqrstuvwxyz 1234567890

Frutiger 65 Bold
ABCDEFGHIJKLMNOPQRSTUVWXYZ
abcdefghijklmnopqrstuvwxyz
1234567890

Frutiger 57 Condensed
ABCDEFGHIJKLMNOPQRSTUVWXYZ
abcdefghijklmnopqrstuvwxyz
1234567890

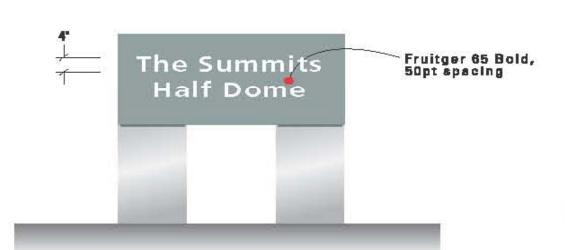
Frutiger 55 Roman ABCDEFGHIJKLMNOPQRSTUVWXYZ abcdefghijklmnopqurstuvwxyz 1234567890



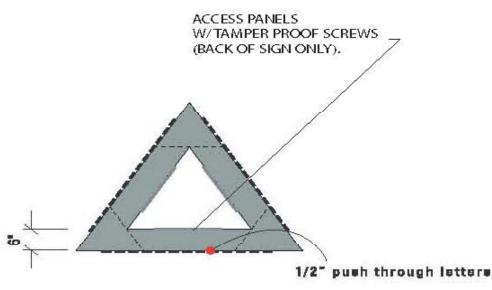








Elevation :: Valley Dining Commons Scale 1/2" = 1'



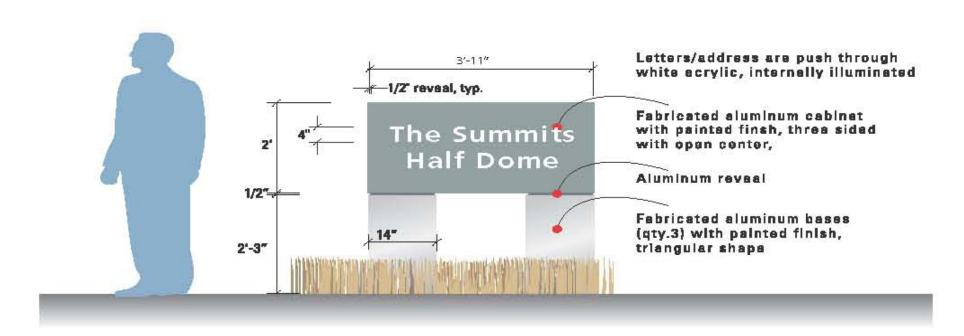
The Summits
Half Dome

P-5
P-8

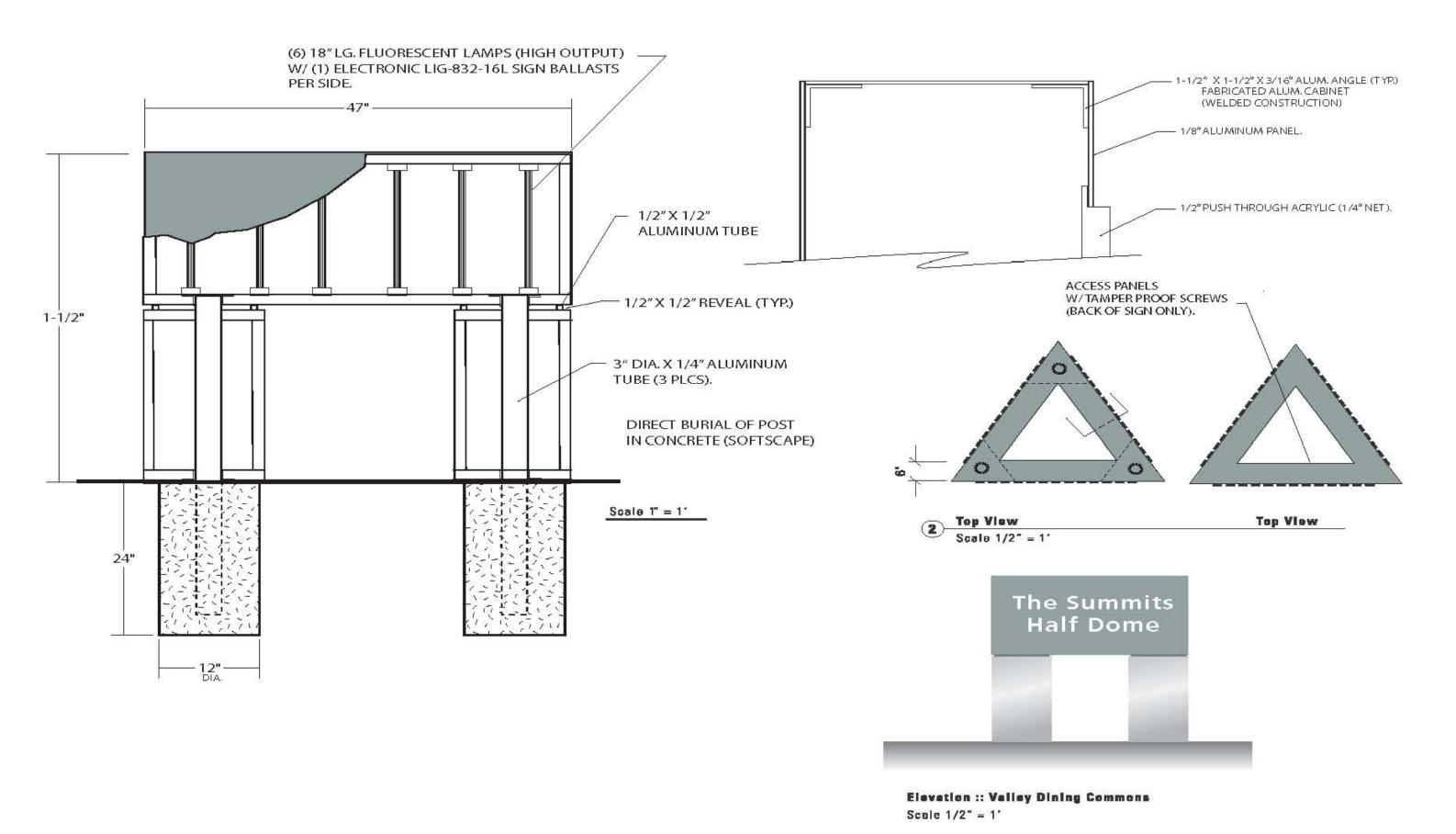
Scale 1/2" = 1'

Top View

Scale 1/2" = 1"

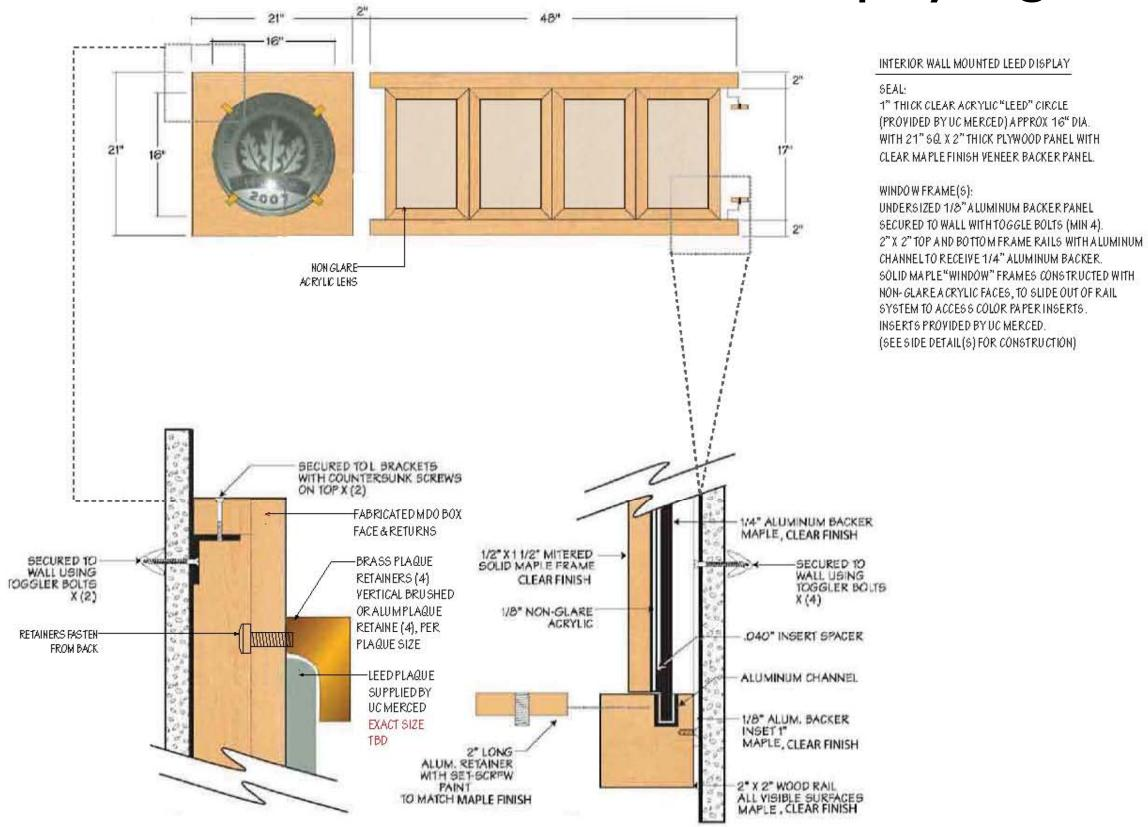


Scale 1/2" = 1'




2.2

Interior Wall-Mounted LEED Display Sign:



Exterior Wall-Mounted Building Identification Signs:



BUILDING IDENTIFICATION - EXTERIOR

1/2" THICK FLAT CUT OUT ALUMINUM LETTERS
& RULELINE VERTICAL BRUSHED FINISH.
FLUSH MOUNTED DIRECTLY TO EXTERIOR
BUILDING SURFACE WITH 3/16" X 1"
ALUMINUM STUDS

FINISH: CLEAR COAT

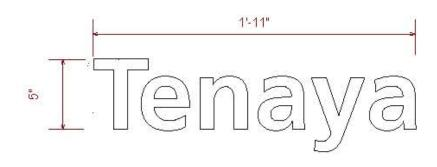
SIDE VIEW

Note For Exterior Wall-Mounted Building Identification Signs: Shown Graphic is for example only.

- A) Font Style: Frutiger 65 Bold;
- B) Font Size: 8 inches with $\frac{1}{2}$ inch wide under bar.
- C) Material: Water-jet cut aluminum; finish, clear anodized.
- D) Copy: Half Dome
- E) Location: To be determined by University's Representative.
- F) Quantity Required: Five (5)

Vinyl Letters Building Identification Signs:





FRONTVIEW

VINYL ENTRY IDENTIFICATION

SURFACE APPLIED VINYL ON GLASS COPY AS SHOWN ABOVE MOUNT ABOVE ENTRY DOORS EXACT ELEVATION TO BE PROVIDED

QUANTITY: 1 EACH (2 TOTAL)

COLOR: 3M 220-10 "WHITE"

Note For Vinyl Letters Building Identification Signs: Shown Graphic is for example only.

- A) Font Style: Frutiger 65 Bold;
- B) Font Size: 5 inches
- C) Material: Vinyl, Color: White
- D) Copy: Half Dome
- E) Location: To be determined by University's Representative.
- F) Quantity Required: Two (2)



