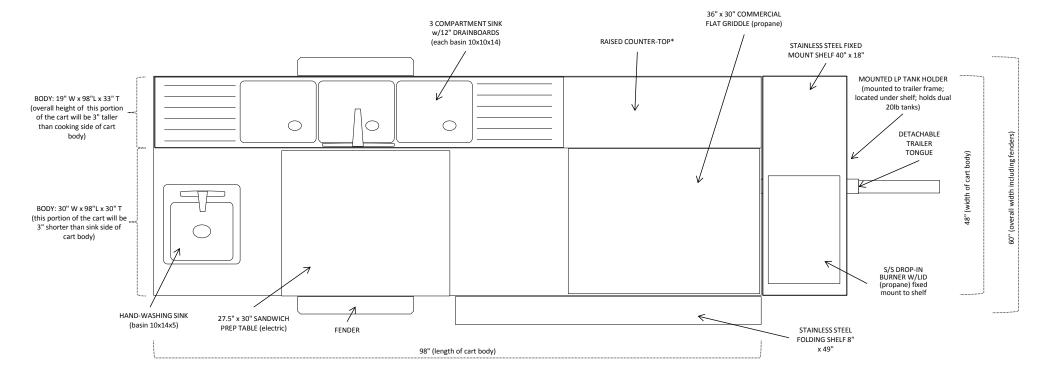
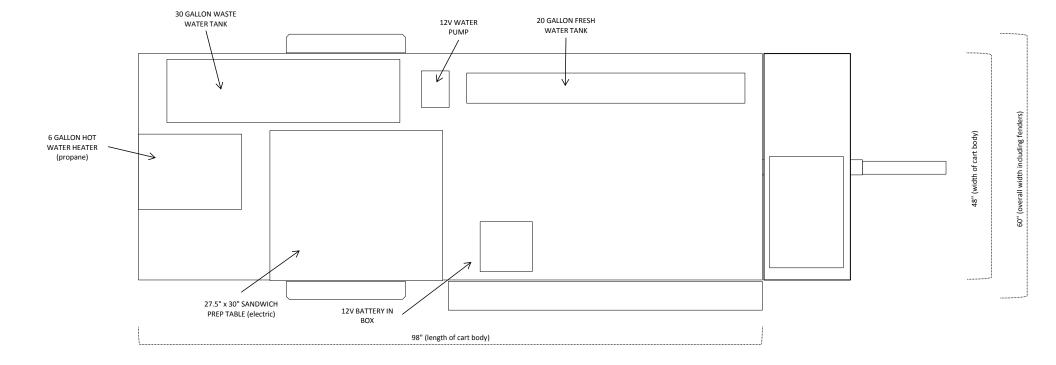
NOTES: 3-Comp sink has 4" tall backsplash;
Faucet is mounted in backslplash and reaches all sinks;
Sink height from ground is 47.5";
Counter-top\* (located next to sinks) is 19" W x 38" L; height from ground to counter top is 51.5";
Cooking side - height from ground to counter-top is 48.5"



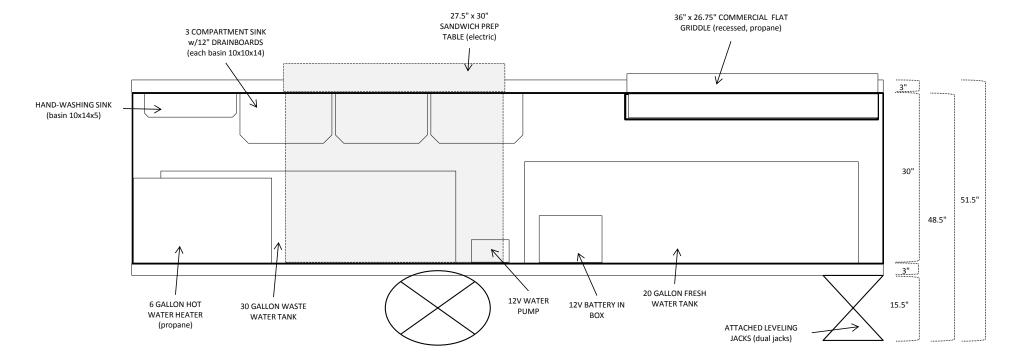
PAGE 1

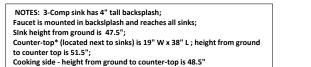
NOTES: 3-Comp sink has 4" tall backsplash;
Faucet is mounted in backslplash and reaches all sinks;
SInk height from ground is 47.5";
Counter-top\* (located next to sinks) is 19" W x 38" L; height from ground to counter top is 51.5";
Cooking side - height from ground to counter-top is 48.5"



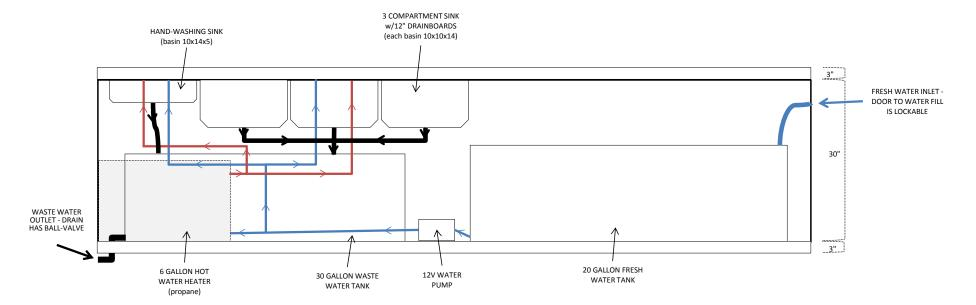
PAGE 2

NOTES: 3-Comp sink has 4" tall backsplash;
Faucet is mounted in backslplash and reaches all sinks;
Sink height from ground is 47.5";
Counter-top\* (located next to sinks) is 19" W x 38" L; height from ground to counter top is 51.5";
Cooking side - height from ground to counter-top is 48.5"









CART DIMENSIONS: Width - 48"; Overall width - 60" including fenders

Length - 98"; Overall length - 129" including removable trailer tongue

Height to 3-comp sink - 47.5"

Counter-top height (cooking side) - 48.5" Counter-top height (customer side) - 51.5"

Internal Frame: All steel construction

Epoxy coated to prevent corrosion

Top Work Surface: Stainless steel type 304

Rolled edges for NSF rating

Interior Floor: Galvanized steel

Exterior Surround: Non-corrosive, powder-coated aluminum sheeting

SINKS: 3 Compartment Sink - Krowne Metal®,60" long x 18.5" wide, each bowl 10x14x10, 12"

drainboards on both sides, 4" tall backsplash, stainless steel, NSF approved

16 Gauge Regency DIS-1C-10145 One Compartment 10" x 14" x 5" Stainless Steel Drop-In

Sink with Faucet, NSF approved

Water Tanks: FDA approved polyethylene, one piece seamless contruction, potable water tanks

Waste tank: 30 gallons (34.25" x 17.5" x 12")

Fresh tank: 20 gallons (39" x 18" x 5")

Water Pump: SHURFlo, 12V electric potable water pump

Hot Water Heater: Atwood, 6 gallon capacity, LP gas

Plumbing Lines: SharkBite - Pex 1/2", 100 psi@180 degrees F

Potable ASTM, NSF, CSA

All connections to waste and fresh water tight-lined

Flat Griddle: RADIANCE, TAMG-36, NSF/UL, commercial approved, LP gas

Refrigerator: TURBO AIR, MST-28, NSF/UL, commercial approved, Electric

Shelves: Stainless steel type 304

Rolled edges for NSF rating